Gabriel India Ltd.

Result Update Presentation – Q1 FY17



























Safe Harbour

GABRIEL



This presentation and the accompanying slides (the "Presentation"), has been prepared by Gabriel India Limited (the "Company"), solely for information purposes and do not constitute any offer, recommendation or invitation to purchase or subscribe for any securities, and shall not form the basis or be relied on in connection with any contract or binding commitment whatsoever. No offering of securities of the Company will be made except by means of a statutory offering document containing detailed information about the Company.

This Presentation has been prepared by the Company based on information and data which the Company considers reliable, but the Company makes no representation or warranty, express or implied, whatsoever, and no reliance shall be placed on, the truth, accuracy, completeness, fairness and reasonableness of the contents of this Presentation. This Presentation may not be all inclusive and may not contain all of the information that you may consider material. Any liability in respect of the contents of, or any omission from, this Presentation is expressly excluded.

Certain matters discussed in this Presentation may contain statements regarding the Company's market opportunity and business prospects that are individually and collectively forward-looking statements. Such forward-looking statements are not guarantees of future performance and are subject to known and unknown risks, uncertainties and assumptions that are difficult to predict. These risks and uncertainties include, but are not limited to, the performance of the Indian economy and of the economies of various international markets, the performance of the auto ancilliary industry in India and world-wide, competition, the company's ability to successfully implement its strategy, the Company's future levels of growth and expansion, technological implementation, changes and advancements, changes in revenue, income or cash flows, the Company's market preferences and its exposure to market risks, as well as other risks. The Company's actual results, levels of activity, performance or achievements could differ materially and adversely from results expressed in or implied by this Presentation. The Company assumes no obligation to update any forward-looking information contained in this Presentation. Any forward-looking statements and projections made by third parties included in this Presentation are not adopted by the Company and the Company is not responsible for such third party statements and projections.





















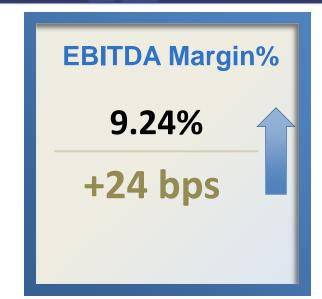
Strong Performance in Q1 FY17



GABRIEL

Revenue Rs. 3,704 Mn +8%

EBITDA Rs. 342 Mn +11%



PBT Rs. 261 Mn +15%

Net Profit Rs. 194 Mn +11%













Revenue led by Higher Volumes across all the segments

Improved Product Mix and falling commodity prices led to reduction in **RMC Costs**

Cost Efficiency and Lower Interest Payouts enabling EBITDA and PBT margins improvement













Key Highlights



GABRIEL



India's 1st Company to have received an approval from Indian Railways to manufacture Linke - Hofmann-Busch (LHB) Dampers for high-speed trains

Became a "Technology Provider" to Gabriel De Colombia, making it an exporter of products as well as Technical Know-How

Started association with Gabriel South Africa to export customized machines for Shock Absorber manufacturing to Torre South Africa















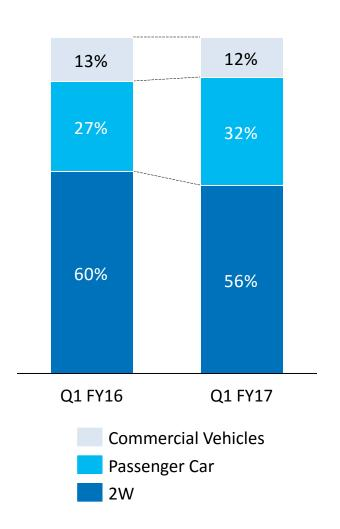




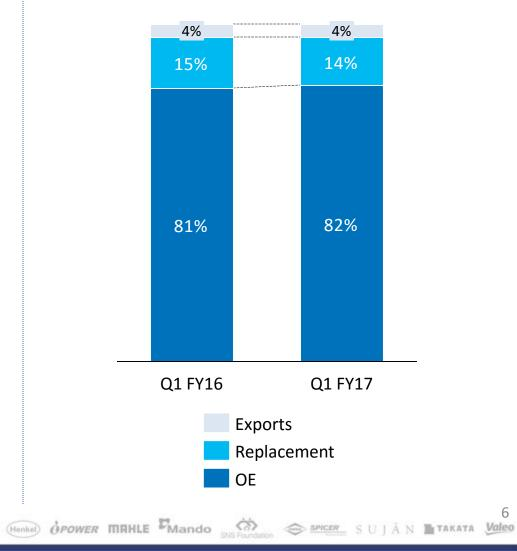








Channel – Mix

























Profit & Loss Highlights





Rs. Mn	Q1 FY17	% of Sales	Q1 FY16	% of Sales	YoY%
Revenue	3,704	100.0%	3,419	100.0%	8%
		=4 40/		=0 00/	
Raw Material	2,643	71.4%	2,460	72.0%	
Employee Expenses	324	8.8%	266	7.8%	
Other Expenses	394	10.6%	385	11.3%	
EBITDA	342	9.2%	308	9.0%	11%
Adjusted EBITDA	342	9.2%	287**	8.4%	19%
Other Income	12	0.3%	9	0.3%	
Interest	5	0.1%	7	0.2%	
Depreciation	86	2.3%	82	2.4%	
PBT before Exceptional Item	263	7.1%	228	6.7%	15%
Exceptional Item	2	0.0%	2	0.0%	
PBT	261	7.1%	226	6.6%	
Тах	67	1.8%	52	1.5%	
PAT	194	5.2%	175	5.1%	11%
Cash PAT	281	7.6%	257	7.5%	9%

^{*} Cash PAT = PAT + Depreciation







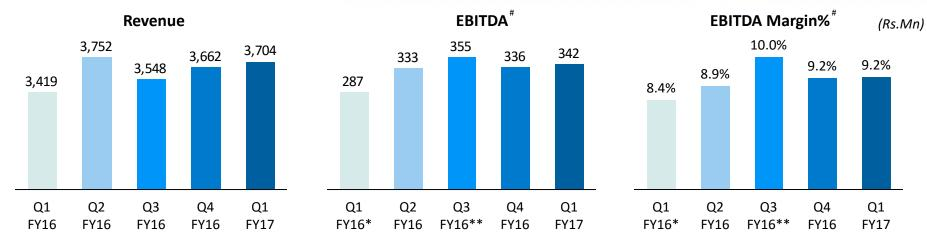


^{**} Adjusted for onetime write back of provision amounting to Rs.21 Million

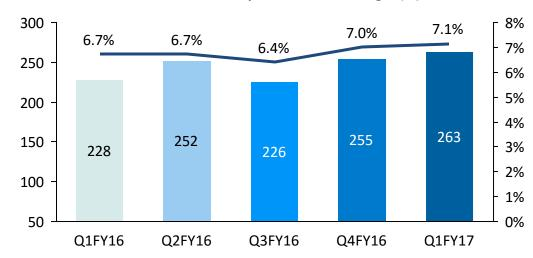
Quarterly Performance Trend

ANAND >

GABRIEL



PBT Before Exceptional Item & Margin (%)



^{*} Adjusted for onetime write back of provision amounting to Rs.21 Million

ANSYSCO CY/ (/CYMMIK Touresin

@ FEDERAL-MOGUL GABRIEL HIMEX

#The change in numbers is due to vendor related credits which were earlier clubbed under other income, but now grouped under material cost. Henkel OPOWER MAHLE Mando

^{**} Adjusted for the one time provision for Employee benefits expense for the quarter and nine months ended 31st December 2015 towards bonus for Rs. 36.26 million arising due to retrospective amendment of Payment of Bonus Act, 1965.





ANAND Group – 'Business Partner of the Year' by Mahindra

















Awarded with "GREAT PLACE TO WORK"



GABRIEL





2012

- Gabriel India Ranked #3 in **Auto Component Industry**
- Recognized among the Best Companies in its Industry

2015

- Gabriel India Ranked #2 in Auto Component Industry
- Rank #43 among Top 50 Companies to work for in India

2016

- Gabriel India Ranked #3 in **Auto Component Industry**
- Rank #70 among Top 100 Companies to work for in India























Industry Accolades

GABRIEL



"Silver Quality Award" from Bajaj Auto



Felicitated for Long standing partnership with Royal Enfield Motorcycles



Gabriel Dewas won the First Prize in the "Safety Category" of the Manufacturing Today Excellence Summit 2016






























Business Overview

























ANAND >

GABRIEL

Incorporated

The company, Gabriel India, in 1961

Experienced

& Professional Management



Pioneers

Of Shock Absorber manufacturing in India

Innovation

Strong R&D with over 21 patents filed in **Products & Processes**



GABRIEL



Significant Presence in all channels of sales

OE, Aftermarket and Exports

Strategically Located

Strong manufacturing Capabilities built across India





Only Player Present in all Segment

2/3 Wheelers, Passenger Cars and Commercial Vehicles with diversified OEM Base



Received the "Golden Peacock Eco Innovation Award" in the year 2012

No "OEM" accounts for more than 20% of sales Ranked "Great Place to Work" in Auto Component Industry for 2012, 2015 & 2016





















Pioneer of Ride Control Products...



GABRIEL

0 WWW 0

2/3 Wheeler



Front Forks **Hydraulic Shock Absorbers**

Gas Shock Absorbers

Cartridges

Gas Shock Absorbers

McPherson Struts



After Market across all

segments

CV & Railways



Shock Absorbers

Cabin **Dampers**

Seat **Dampers**























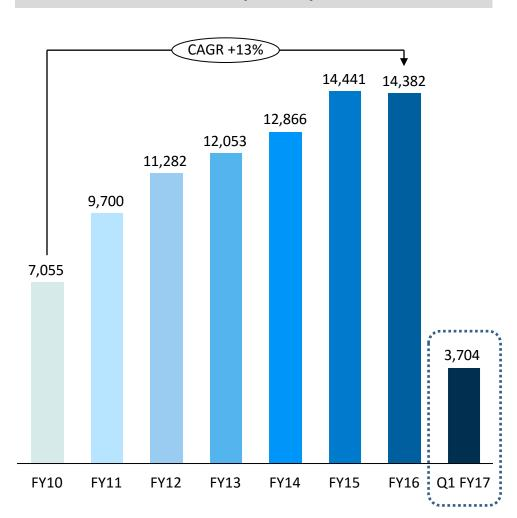


...with Diversified Revenue-Mix

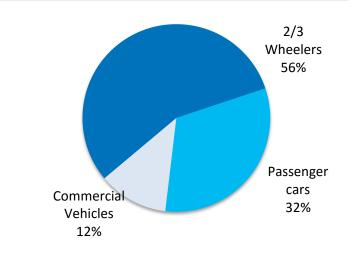


GABRIEL

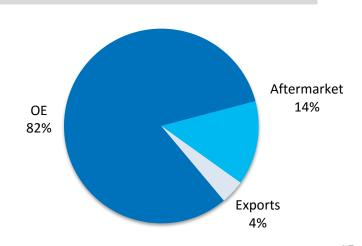




Segment - Wise - Q1 FY17



Channel - Wise - Q1 FY17



























Strategic Manufacturing Footprint



GABRIEL

- >>> Ashok Leyland
- >>> Honda Cars
- >>> Honda Motorcycles
- >>> ICML
- >>> Maruti Suzuki
- >>> Suzuki Motorcycles

- >>> AMW
- >>> GM
- >>> Tata Motors
- >>> Honda Motorcycles
- >>> Bajaj Auto
- >>> GM
- >>> Force Motors
- >>> FIAT
- >>> Mahindra
- Mahindra Trucks & Buses
- >>> MAN Trucks

- >>> SML Isuzu
- Tata Motors
- >>> TVS Motors
- Yamaha India

- **GIL Presence**
- GIL Plants
- **GIL Satellite Locations**

Sanand

Dewas

Parwanoo

Khandsa

Nashik

Aurangabad

Pune •

Piaggio

>>> Skoda

Volkswagen

>>> Volvo Eicher

Malur

0 Hosur Ashok Leyland

Bharat Benz

Hindustan Motors

>>> Hyundai

Royal Enfield

Tata Motors

Toyota Kirloskar

Hindustan Motors

>>> TVS Motors

*Maps not to scale. All data, information, and maps are provided "as is" without warranty or any representation of accuracy, timeliness or completeness.










































Strategy Going Ahead























Strategic Business Unit Approach...



GABRIEL

2/3 Wheeler

- Quality & Process **Technology**
- Capacity Enhancement





CV & Railways

- **Product Technology**
- New Product Devolvement

Aftermarket

- **Product Development**
- **Expanding Reach**





Passenger Car

- **Product Innovation**
- **Improving Market Share**

To Derive benefits in Customer & Product Focus, **Export Push and After market expansion**

























Sales Growth

- **Exports Focus**
- In Organic Growth
- **Global Manufacturing Footprint**
- **Customer Focus**

Efficiency Improvement

- **Debt Reduction**
- Break Even Point (BEP) Reduction
- **Simplification of Parts**
- Automation



Technology & Innovation

- Improvement in quality
- R & D Focus
- Sustainable Manufacturing
- **Innovation Culture**



























For further information, please contact:

Investor Relations Advisors: Company:

Gabriel India Ltd.

CIN: L34101PN1961PLC015735 Mr. Rajendran Arunachalam

rajendran.arunachalam@gabriel.co.in

www.gabrielindia.com

Strategic Growth Advisors Pvt. Ltd. CIN: U74140MH2010PTC204285 Ms. Sanjita Ghosh / Mr. Shogun Jain gsanjita@sgapl.net / jshogun@sgapl.net 07738359389 / 07738377756

www.sgapl.net

























