

Gabriel India Ltd

Result Update Presentation Q1FY20

































ANAND

GABRIEL

This presentation and the accompanying slides (the "Presentation"), has been prepared by Gabriel India Limited (the "Company"), solely for information purposes and do not constitute any offer, recommendation or invitation to purchase or subscribe for any securities, and shall not form the basis or be relied on in connection with any contract or binding commitment whatsoever. No offering of securities of the Company will be made except by means of a statutory offering document containing detailed information about the Company.

This Presentation has been prepared by the Company based on information and data which the Company considers reliable, but the Company makes no representation or warranty, express or implied, whatsoever, and no reliance shall be placed on, the truth, accuracy, completeness, fairness and reasonableness of the contents of this Presentation. This Presentation may not be all inclusive and may not contain all of the information that you may consider material. Any liability in respect of the contents of, or any omission from, this Presentation is expressly excluded.

Certain matters discussed in this Presentation may contain statements regarding the Company's market opportunity and business prospects that are individually and collectively forward-looking statements. Such forward-looking statements are not guarantees of future performance and are subject to known and unknown risks, uncertainties and assumptions that are difficult to predict. These risks and uncertainties include, but are not limited to, the performance of the Indian economy and of the economies of various international markets, the performance of the auto ancilliary industry in India and world-wide, competition, the company's ability to successfully implement its strategy, the Company's future levels of growth and expansion, technological implementation, changes and advancements, changes in revenue, income or cash flows, the Company's market preferences and its exposure to market risks, as well as other risks. The Company's actual results, levels of activity, performance or achievements could differ materially and adversely from results expressed in or implied by this Presentation. The Company assumes no obligation to update any forward-looking information contained in this Presentation. Any forward-looking statements and projections made by third parties included in this Presentation are not adopted by the Company and the Company is not responsible for such third party statements and projections.





















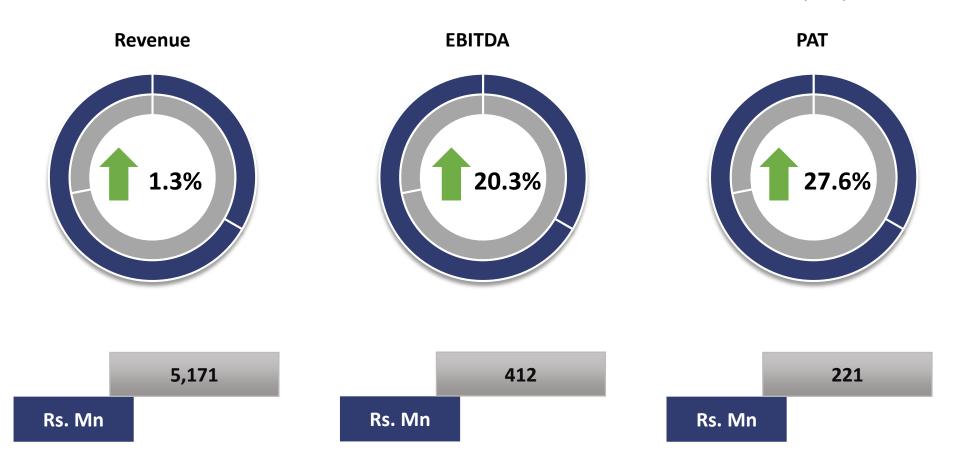








on Q-o-Q basis

















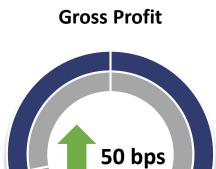


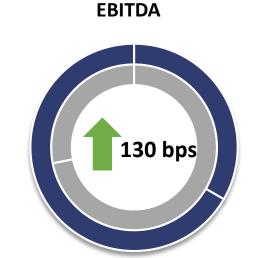


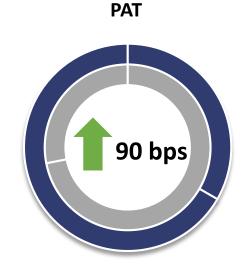


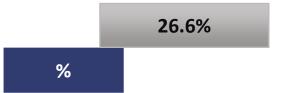


on Q-o-Q basis

































Rs. Mn	Q1FY20	% of Revenue	Q1FY19	% of Revenue	YoY%	Q4FY19	% of Revenue	QoQ%	FY19	% of Revenue
Revenue from Operations	5,171	100.0%	5,146	100.0%	0.5%	5,103	100.0%	1.3%	20,765	100.0%
Raw Material	3,796	73.4%	3,672	71.4%		3,774	73.9%		15,070	72.6%
Employee Expenses	404	7.8%	398	7.7%		374	7.3%		1,540	7.4%
Other Expenses	558	10.8%	586	11.4%		612	12.0%		2376	11.4%
EBITDA	412	8.0%	490	9.5%	-15.8%	343	6.7%	20.3%	1,778	8.6%
Other Income	17	0.3%	19	0.4%		27	0.5%		92	0.4%
Interest	8	0.1%	8	0.1%		8	0.2%		29	0.1%
Depreciation	105	2.0%	106	2.1%		105	2.0%		411	2.0%
РВТ	318	6.1%	395	7.7%	-19.7%	257	5.0%	23.4%	1,431	6.9%
Tax	97	1.9%	128	2.5%		84	1.7%		481	2.3%
PAT	221	4.3%	267	5.2%	-17.4%	173	3.4%	27.6%	950	4.6%
Other Comprehensive Income	-14		-27			4			-48	
Total Comprehensive Income	207	4.0%	240	4.7%	-14.0%	177	3.5%	16.8%	902	4.3%
Cash PAT	325	6.3%	373	7.2%	-12.7%	278	5.4%	17.3%	1,360	6.6%





















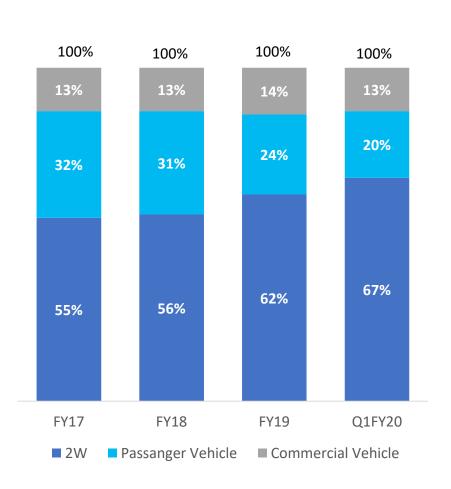


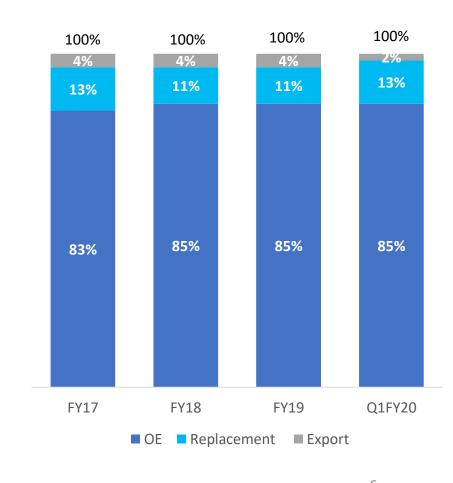




Segment – Mix















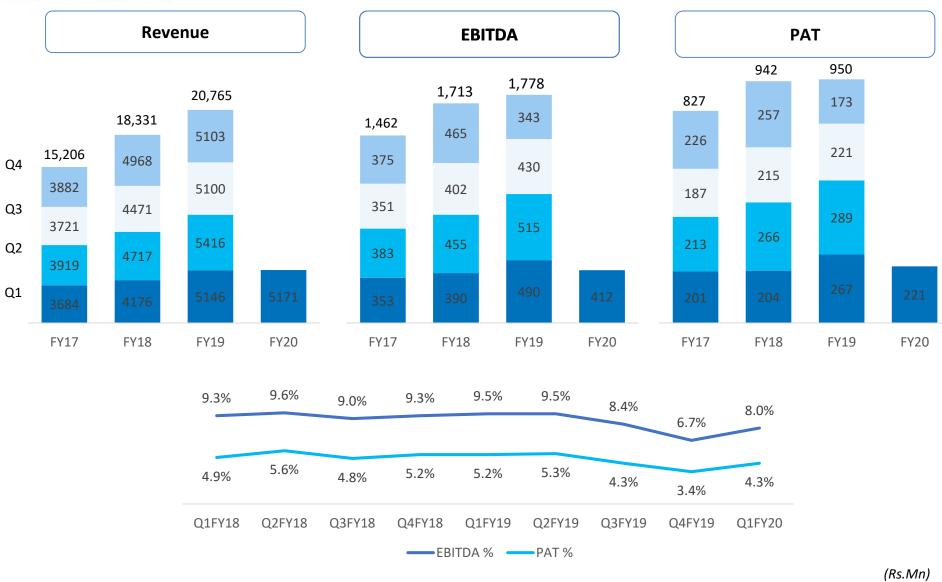












































ASSETS (Rs. Mn.)	Mar-19	Mar-18	
Non-current assets	3,969	3,417	
Property, Plant and Equipment	2,955	2,926	
Capital work-in-progress	538	78	
Investment Property	22	23	
Intangible Assets	30	38	
Financial Assets			
Investments	0	0	
Loans	14	15	
Others	74	163	
Non-Current Tax Assets (net)	279	120	
Other non-current assets	58	53	
Current assets	5,722	5,613	
Inventories	1,653	1,491	
Financial Assets			
Investments	468	623	
Trade receivables	2,843	2,792	
Cash and cash equivalents	48	180	
Other bank balances	438	220	
Loans	4	4	
Others	32	83	
Other Current Assets	236	221	
TOTAL ASSETS	9,692	9,030	

EQUITY AND LIABILITIES (Rs. Mn.)	Mar-19	Mar-18	
EQUITY	5,900	5,249	
Equity Share Capital	144	144	
Other Equity	5,756	5,105	
Non-Current Liabilities	435	388	
Financial Liabilities			
Borrowings	70	72	
Provisions	125	117	
Deferred tax liabilities (net)	191	198	
Other non current liabilities	49	-	
Current liabilities	3,356	3,393	
Financial Liabilities			
Trade Payables	2,610	2,650	
Other Financial Liabilities	502	460	
Other current liabilities	81	121	
Provisions	163	161	
TOTAL EQUITY AND LIABILITIES	9,692	9,030	

Liquid Investments as on 31st March 2019 at Rs.880 Mil



















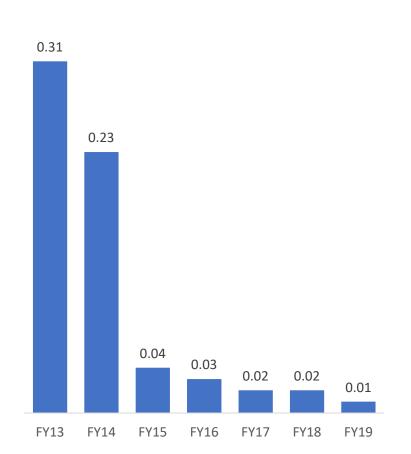


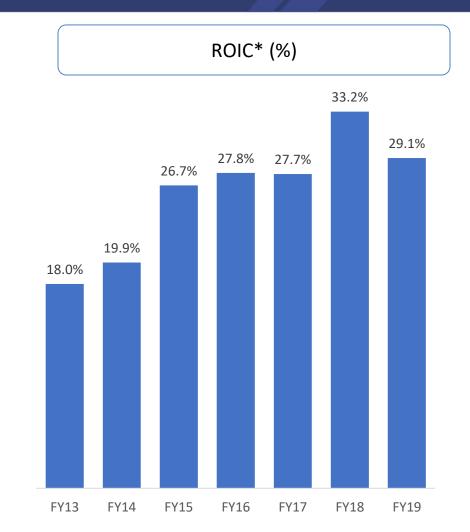




ANAND >







^{*} Invested capital excluding Cash & Bank balances, Mutual Fund investments and returns thereon





























2019

Rank #90 among Top 100 Companies to work for in India

2018

Rank #89 among Top 100 Companies to work for in India

Ranked in Top 25 workplaces in manufacturing in India

2017

2016

Ranked #2 in Auto & Auto Component Industry

Rank #52 among Top 100 Companies to work for in India

Ranked #3 in Auto Component Industry

Rank #70 among Top 100 Companies to work for in India

2015

Ranked #2 in Auto Component Industry

Rank #43 among Top 50 Companies to work for in India

2012

Ranked #3 in Auto Component Industry

Recognized among the Best Companies in its Industry



















ANAND

GABRIEL



India's Best Companies to Work for -5th time in a row (Rank-90)



Best Support for Vehicle Off-Road by Tata Motors, CVBU



Award from Toyota Kirloskar for Best Environment Promotion Supplier – Pune Region



Cost Reduction Award from Suzuki Motorcycles


















Valeo





Business Overview























ANAND >

GABRIEL

Experienced

& Professional Management

Innovation

Strong R&D with over 75 patents filed in **Products & Processes**

Strategically Located

Strong manufacturing Capabilities built across India



Incorporated

The company, Gabriel India, in 1961

Pioneers

of Shock Absorber manufacturing in India

Only Player Present in all Segment

2/3 Wheelers, Passenger Cars and Commercial Vehicles with diversified OEM Base

Significant Presence in all channels of sales

OE, Aftermarket and Exports



Received the "Golden Peacock Eco Innovation Award" in the year 2012

No "OEM" accounts for more than 20% of sales

Ranked as a "Great Place to Work" in Auto Component Industry for last four years consistently



















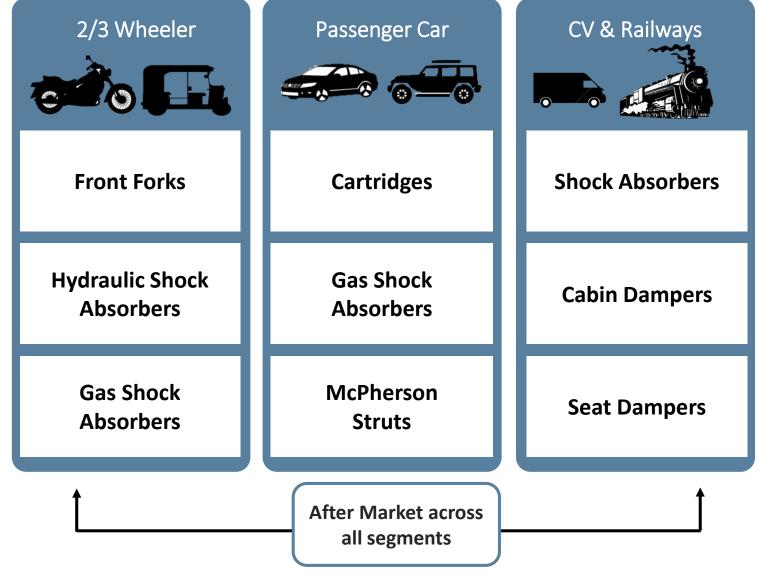
























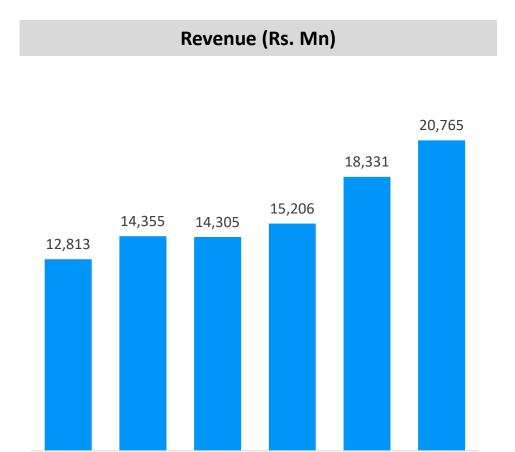




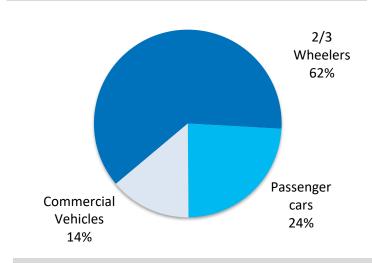


ANAND

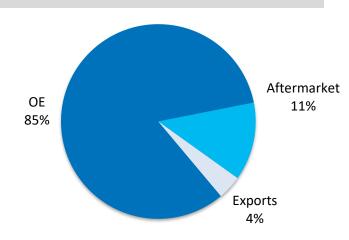
GABRIEL



Segment Mix: FY19



Channel Mix: FY19



Note: FY17,FY18 & FY19 data are as per INDAS

FY15



FY14





faurecia OFEDERAL-MOGUL GABRIEL



FY17



FY18



FY19















FY16

ANAND >

GABRIEL

- Ashok Leyland
- Honda Cars
- >>> Honda Motorcycles
- >>> ICML
- Maruti Suzuki
- Suzuki Motorcycles

- Hero MotoCorp
- MG Motors
- Tata Motors
- Suzuki Motors
- Ford Motors

- SML Isuzu
- Tata Motors
- **TVS Motors**
- Yamaha India



- **GIL Plants**
- **GIL Satellite Locations**





- Honda Motorcycles
- Bajaj Auto
- >>> GM
- Force Motors
- >>> FIAT
- Mahindra
- Mahindra Trucks & Buses
- >>> Mercedes-Benz





Manesar

- Piaggio
- Volkswagen
- Volvo Eicher



Parwanoo

Khandsa

- Ashok Leyland
- **DAIMLER**
- **Hindustan Motors**
- Hyundai
- **BMW**

Royal Enfield

Tata Motors

- Tata Motors
- Toyota Kirloskar TVS Motors
- **KIA Motors**
- Honda Motorcycles
























^{*}Maps not to scale. All data, information, and maps are provided "as is" without warranty or any representation of accuracy, timeliness or completeness.





Strategy Going Ahead























2/3 Wheeler

- Quality & Process Technology
- Capacity Enhancement





04

Passenger Car

- **Product Innovation**
- Improving Market Share

CV & Railways

- Product Technology
- New Product Devolvement





02

Aftermarket

- Product Development
- **Expanding Reach**

To derive benefits from Customer & Product Focus, **Export Push and After market expansion**

03









































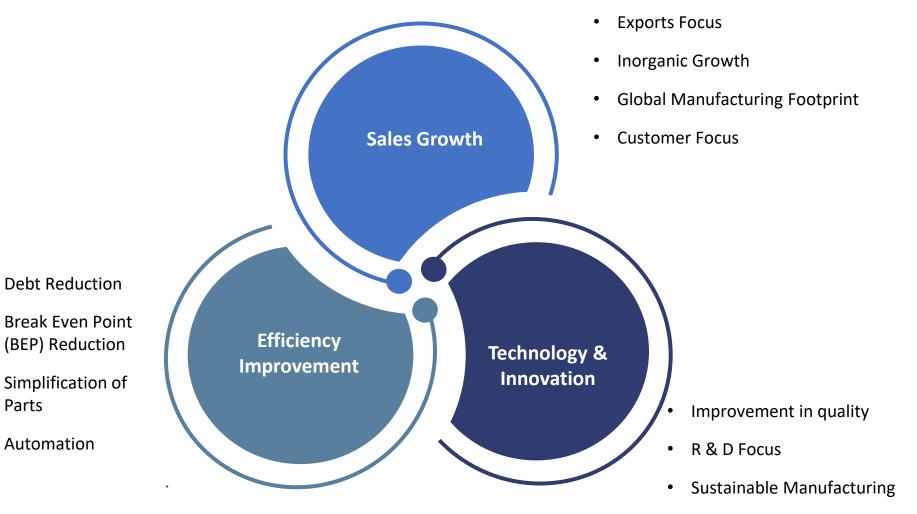






ANAND >

GABRIEL







Debt Reduction

Parts

Automation

















Innovation Culture



For further information, please contact:

Company:

Gabriel India Ltd.

CIN: L34101PN1961PLC015735

Mr. Manoj Kolhatkar

Manoj.Kolhatkar@gabriel.co.in

Strategic Growth Advisors Pvt. Ltd.

Investor Relations Advisors:

CIN: U74140MH2010PTC204285 Mr. Jigar Kavaiya / Ms. Neha Shroff

jigar.kavaiya@sgapl.net / neha.shroff@sgapl.net

+91-9920602034 / +91-7738073466

www.gabrielindia.com www.sgapl.net

























